

## **ES** Entry Door Series

ES-PSD5030T

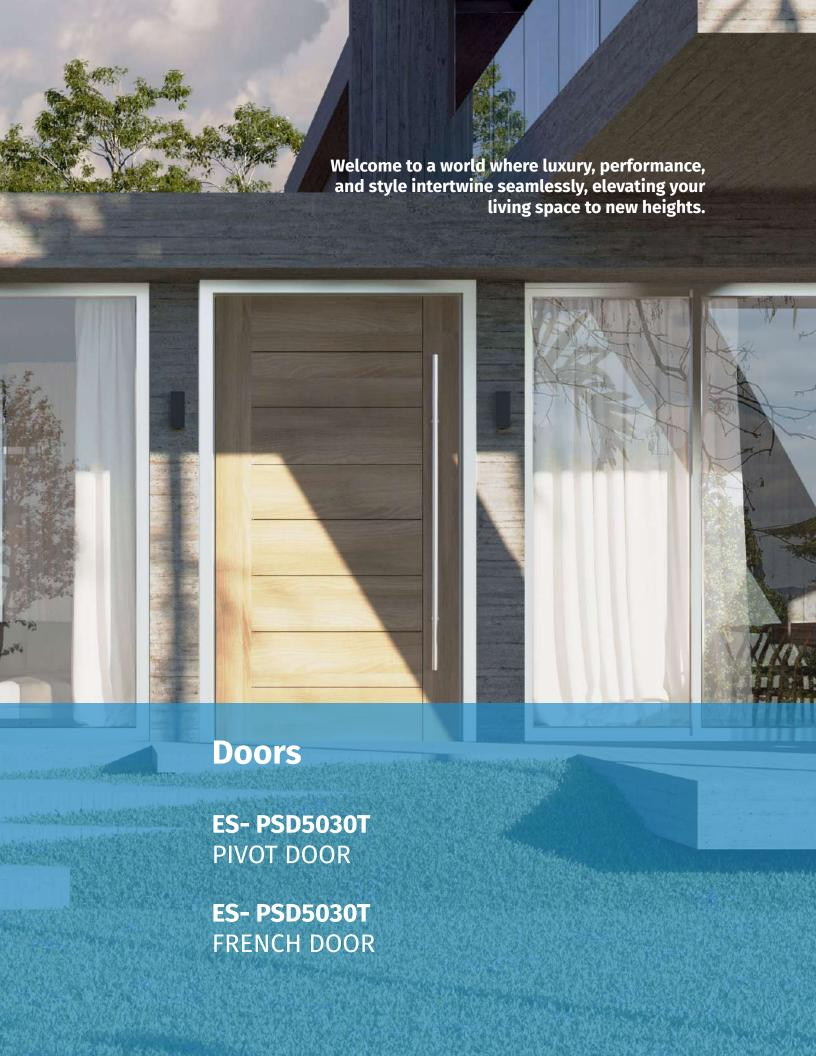
PIVOT | FRENCH DOOR

www.eswindows.com



### **Features**

- Thermally broken system for improved performance and insulation
- AAMA 2605 paint and woodgrain finishes available
- Automatic drop-down seal to close any gap between the door and the floor/frame sill (only for Pivot configurations)
- Self-closing resistance
- Damper control (soft close and wall protection)
- Hold positions at 0°, 90° and -90°
- Modular multi-point lock



## **PIVOT DOOR**

Experience the highest level of sophistication in every detail. Our pivot doors are meticulously crafted using premium materials and precise engineering techniques, ensuring durability and longevity.



This door combines exceptional impact resistance with thermal efficiency, offering both style and functionality. With its sleek design and customizable finishes, it adds a touch of luxury to any space.

Unleash your creativity with the customizable options for our **Pivot Doors**.

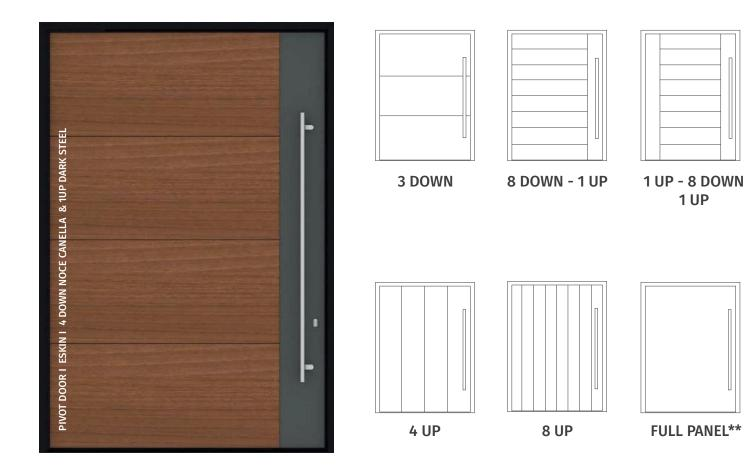




## **PIVOT DOOR CONFIGURATIONS**

Let your imagination soar as you create a unique entrance that reflects your personal style and complements the architectural harmony of your space with our customizable options.

#### **Wood Panels ESKIN**



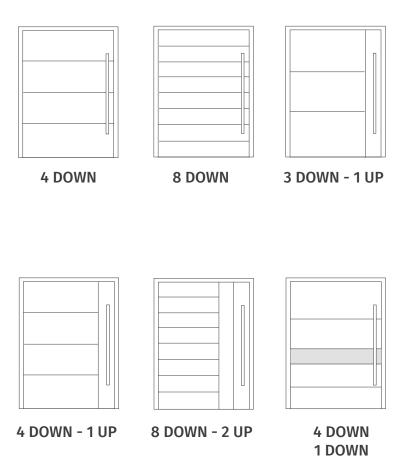
1 UP

<sup>\*</sup>Frame finish is not the same as ESkin finish.

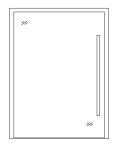
<sup>\*\*</sup> Subject to availability. For more information contact your Account Manager.

## Metals & Solid Panels ESKIN





## **SSG Panels** GLASS



Sunset Green Black Red White Fenzi

**FULL PANEL** 

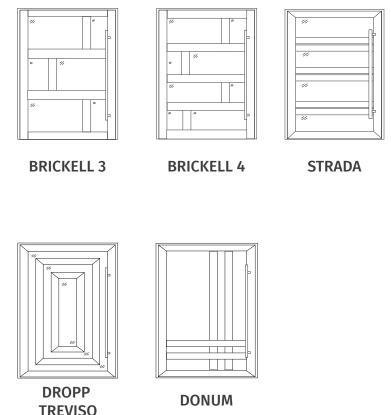


## **PIVOT DOOR**DECORATIVE MUNTINS

Indulge in the finest materials and finishes that elevate your doors to new heights of luxury. Choose from an array of finishes, allowing you to customize your doors to perfectly complement your interior design vision.

## **Decorative 5.5"** MUNTINS





<sup>\*</sup>Decorative Muntins 5,5" are only available with laminated glass.

# Design. Quality. Luxury.

## **Decorative 5.5"**TIERS MUNTINS







TIER 4





TIER 5 + LATERAL



**TIER FULL** 

## FRENCH DOOR


Discover the timeless appeal of French doors with a modern twist. Our doors combine the charm of traditional design with contemporary aesthetics, creating a captivating fusion that suits any architectural style.



Embrace the beauty of clean lines, graceful curves, and meticulously crafted details that make these doors an epitome of refined elegance.

Indulge the finest finishes and elevate your **French Doors** to new heights of luxury.

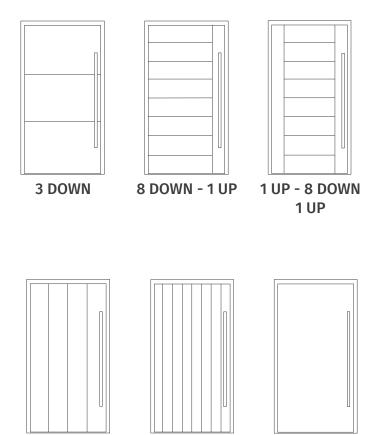




## FRENCH DOOR CONFIGURATIONS

#### Wood Panels ESKIN





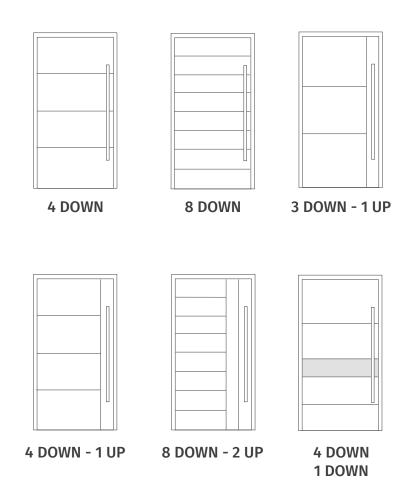
8 UP

**FULL PANEL** 


4 UP

## Metals & Solid Panels ESKIN





## **SSG Panels** GLASS




Sunset Green Black Red White Fenzi

**FULL PANEL** 



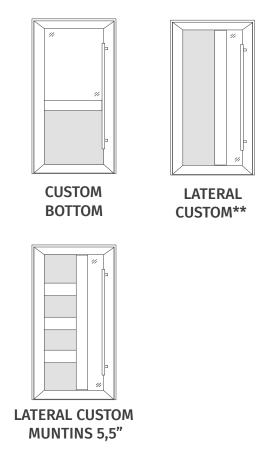




## Design for Life.

## Custom Designs LATERAL AND BOTTOM






<sup>\*</sup>AAMA 2605 paint and woodgrain finishes available.

<sup>\*</sup>Only Available with laminated glass.

<sup>\*\*</sup>Lateral custom not available in woodgrain



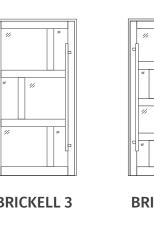
Choose from an array of finishes, allowing you to customize your doors to perfectly complement your interior design vision.

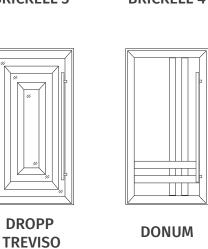


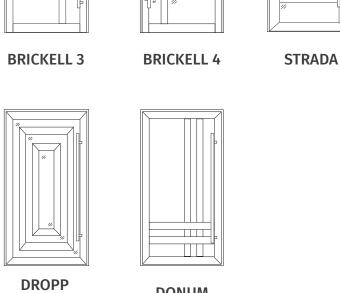


### Decorative 5.5" MUNTINS





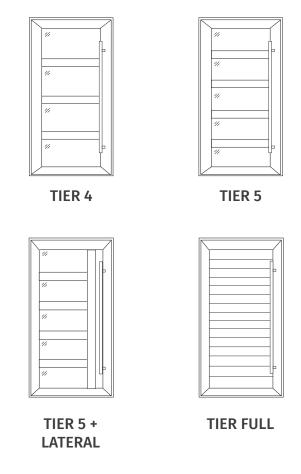




<sup>\*</sup>Decorative Muntins 5,5" are only available with laminated glass.

## **Decorative 5.5"**TIERS MUNTINS





\*Tiers muntins only available with laminated glass.

## **ES-PSD5030T**COLORS AND FINISHES



#### **ESKIN**

#### **Wood finishes**



Neutral Oak 1498



Cypress Cinnamon 1490



Royal Walnut 1536



Noce Canella 1561



Classic Cherry 1474



Spiced Chestnut 1517

#### Metallic & solid panels



Industrial Concrete 3127



Terra Steel 3116



MIneral Steel 3166




Grey Slate 3156



Dark Steel 2315


## SSG GLASS

#### **Glass colors**



#### **COLOR OPTIONS**

#### For Frames, Decorative Muntins & Tiers



### WOOD GRAIN\*



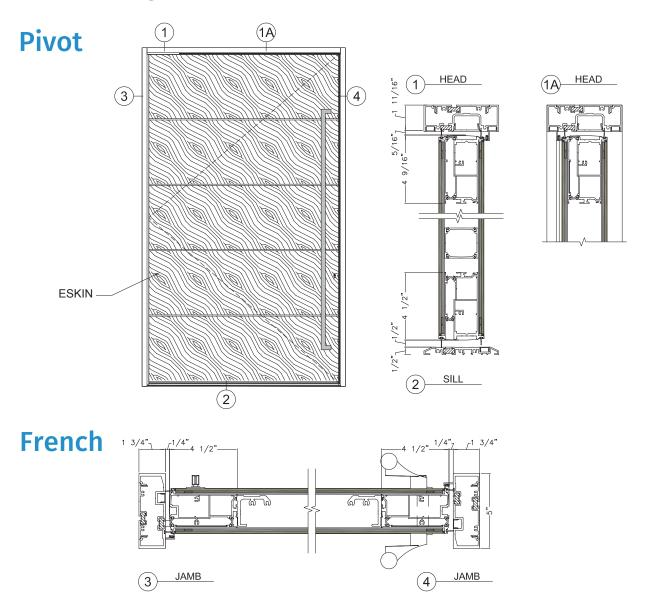
Not available as ESkin

## **ES-PSD5030T**TECHNICAL DETAILS



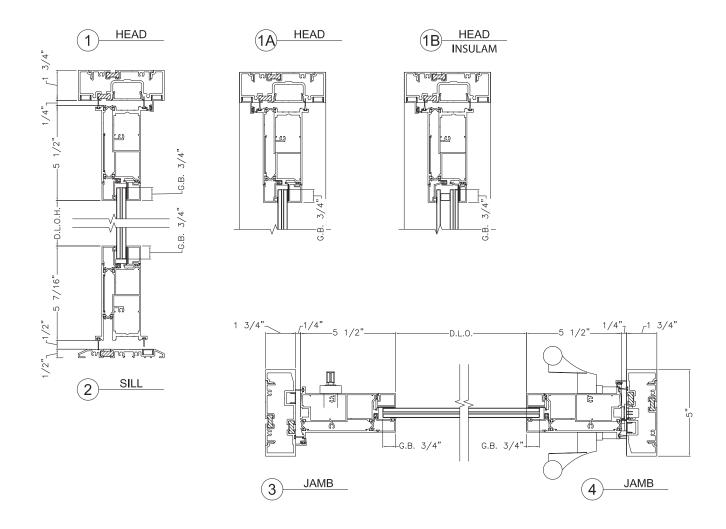
#### ESKIN OPT

#### Pivot & French configurations



### CAPTURED GLASS

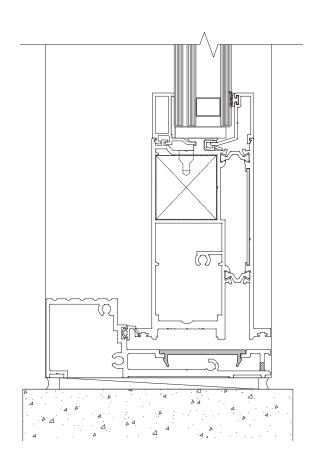
#### Pivot & French configurations

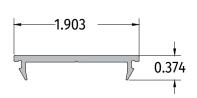


## **ES-PSD5030T**TECHNICAL DETALS



### ES-PSD5030T-027 HIGH THRESHOLD









The information contained herein is exclusive property of ES, who reserves the right to modify it, including but not limited to the designs and its specifications, without notice. 2023 ES. All rights reserved.

V - Aug 2023